Honeywell





The Searchline Excel is the World's best selling infrared open path gas detector





Applications include:

- Offshore platforms & vessels (FPSO's)
- Downstream chemical processing plants
- Gas transport and pipelines
- Large storage areas & buildings

The Searchline Excel is the World's best selling infrared open path gas detector with over 6,000 units installed in challenging applications throughout industry. From the Arctic Circle to Middle Eastern Deserts, customers have repeatedly selected the Searchline Excel as their preferred choice.

Product Evolution

Honeywell Analytics pioneered the original design of open path infrared combustible gas detectors with the introduction of the original Searchline back in 1987. Since then we have continued to work in conjunction with major international oil and gas companies to fully understand the detailed application requirements of these systems.

In 1998 we introduced Searchline Excel which has become the industry standard for open path gas detection by meeting and exceeding all customer driven demands.

Product history

1987

Searchline Introduced 500 Units Sold

1990

Searchline 500 Introduced 3,500 Units Sold

1998 Searchline Excel

Introduced 6,000+ Units Sold

2000

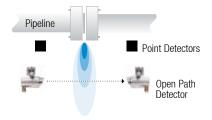
Searchline Excel duct mount Introduced

Why open path gas detection?

Open path detectors complement the use of individual point detectors and offer many significant benefits including:

- Wider area coverage most likely to pick up any leak
- Very high speed of response
- NO unrevealed failure modes no possibility of blocked gas path to detector
- Detector location not as critical
- Indicates size of hazard

Gas leak missed by point detectors but picked up by Open Path Detector









Sample and reference detector alignment

- · Reduced sensitivity to alignment
- Guaranteed performance
- · Reduced sensitivity to partial obscuration

Improved hand-held software

- Simple confirmation of alignment
- Visual indication of target and current signal levels
- Compatible with existing systems

Improved telescope

- High Power Rifle Telescope
- Easier to align with greater zoom and magnification
- Robust shock resistant design

True Alignment System

A good installation is key to obtaining the best performance from an open path gas detection system. Optimum alignment of the transmitter and receiver will ensure the best performance of the system in the harshest climatic conditions.

A visual check of the path using a telescope is required to ensure that there are no physical obstructions in the beam. With the new True Alignment System used on Searchline Excel this alignment is so accurate that the requirement for further adjustment using a software based alignment tool is eliminated.



The fundamental design of Searchline Excel has remained the same since its original launch and it continues to lead the field. Other manufacturers have tried unsuccessfully to develop comparable instruments but none have the experience or technology that is utilised in Searchline Excel.

Being in this dominant position has not meant that we have neglected our close relationships with key users. In fact, we have been listening carefully and working together with them to make the best even better! As a direct result of customer feedback Searchline Excel is even easier to align and has the option of an industry standard MODBUS digital output.





Improved telescope mounting mechanism

- Simple engagement and locking mechanism
- 3 point mounting datum ensures true alignment
- · Sight can be angled to most convenient position
- So accurate that further 'software guided' adjustments not required



Solar Immune

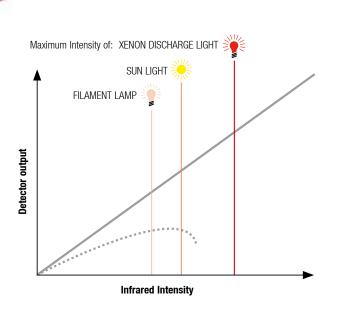




Searchline Excel is totally immune to interference from sunlight or any other sources of radiation such as flare stacks, arc welding or lightning.

This is achieved by using a xenon flash lamp that is actually brighter than the sun at the infrared detection wavelengths and solid state detectors with a wide dynamic range.

The lamp is also modulated to have a unique pulse duration and shape. The receiver then uses high speed digital signal processing to validate that all the signals received have this unique signature and rejects any extraneous signals.



Searchline Excel Solid state detectors

Older system lead salt detectors

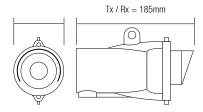
Technical Summary - Searchline Excel



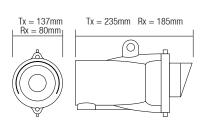


Specification			
Available Gases	Methane, Ethane, Propane, Butane, Pentane, Ethylene, Propylene, Ethanol, Methanol		
Range	0 to 5 LEL.m		
Recommended Alarm Settings	(Low) 1.0 LEL.m; (high) 3.0 LEL.m		
Path Lengths	Short Range 5m to 40m (15ft to 130ft.), Medium Range 40m to 120m (130ft to 390ft.) and Long Range 120m to 200m (390ft to 650ft.)		
Speed of Response	T90 less than 3 seconds. (under normal operating conditions)		
Output Signal	4-20mA (maximum loop resistance 600 ohms; source & sink available) and RS485 21mA Over range 4-20mA Normal operation (0 to 5 LEL.m) 3mA ⁽¹⁾ Dirty optics 2.5mA ⁽¹⁾ Beam blocked 2mA ⁽²⁾ Inhibit 0mA Fault		
Digital Output	Modbus RS485 multi drop. Using DVC100(m) or DX100(m)		
Operating Temperature	-40°C to +65°C (-40°F to 150°F)		
Operating Humidity	0 to 99% RH (non-condensing)		
Operating Pressure	91.5 to 105.5 KPa (915 to 1055 mbar) (non-compensated)		
Warm-up Time	Less than 5 minutes (operational), or less than 1 hour (fully stabilised)		
Power Supply	18V to 32VDC		
Power Consumption	Short Range TX: 3.5 / 5.0*W maximum. Medium and Long Range TX: 5.5 / 7.5*W maximum. RX: 8W maximum		
Enclosure Material	316 stainless steel		
Weight (inc. mounting bracket)	Short Range TX: 3.5kg Medium and Long Range TX: 7kg RX: 3.5kg		
Vibration	2 to 60Hz, max ptp amplitude 1mm.		
Misalignment Tolerance	Short Range $\pm 0.5^{\circ}$ ($\pm \sim 35$ cm at 40m). Medium Range $\pm 0.5^{\circ}$ ($\pm \sim 104$ cm at 120m). Long Range $\pm 0.5^{\circ}$ ($\pm \sim 170$ cm at 200m)		
EMC Standards	EN50270:1999		
Performance Approval	FM performance approved		
Safety Approval	ATEX: EExd IIC T5 (-40°C to +65°C) EExd IIC T5 (-40°C to +40°C) $\textcircled{1}$ II 2G UL: Class 1 Div 1 Groups B, C + D and Class 1 Zone 1 AEx d IIB + H2 (T_{amb} -40°C to +65°C) CSA: Class 1 Div 1 Groups B, C + D, T5 and Exd IIC T5 (T_{amb} -40°C to +65°C) FM: Class 1 Div 1 Groups B, C and D Other: SAA, GOSST Independently assessed to IEC61508		
IP Rating	IP66 and IP67 (1) User programmable.		
	* Turboheating activated (standard feature; user selectable). This is recommended for the most severe weather conditions.		





Short Range 5m to 40m (15ft to 130ft)



Medium Range 40m to 120m (130ft to 390ft) and Long Range 120m to 200m (390ft to 650ft)

Technical Summary -Searchline Excel Cross-Duct

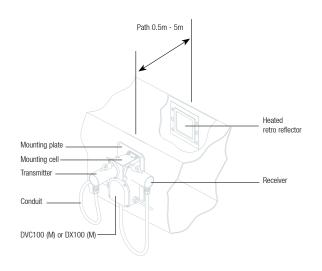




Specification			
Available Gas Calibrations	Methane*		
Detection Range	0-100% LEL		
Minimum Alarm Thresholds	20% LEL (>0.5 to 2.5m duct width) 10% LEL (>2.5m to 5m duct width)		
Speed of Response	T90 < 1 second		
Output Signals	Measuring range: 4-20mA sink or source (Default current source) Over range: 21mA Warning: 3mA Beam Block: 2.5mA Inhibit: 2mA Fault: 0mA		
Diagnostics	RS 485 serial link		
Digital Output	Modbus RS485 multi drop. (Using DVC100(m) or DX100(m))		
Operating Temperature	-40°C to +65°C (-40°F to 150°F) ambient. Contact Honeywell Analytics for high temperature applications		
Operating Humidity	0-99% (non condensing)		
Operating Pressure	91.5-105.5 kPa (non compensated)		
Repeatability	5.0% LEL (<1 metre duct width) 2.5% LEL (>1 metre duct width)		
Warm-up Time	<1 hour (fully stabilised)		
Power Supply	18 to 32VDC		
Power Consumption	Unit: 13W max. Heated Reflector Panel: 6W (nom) @ 24VDC		
Enclosure Material	316 Stainless steel		
IP Rating	IP66 and IP67		
Weight	Transceiver 13kg, reflector panel 2.0kg (>0.5m to 2.5m duct width), 4kg (>2.5 to 5.0m duct width)		
Vibration	2-60Hz, max ptp amplitude 1mm		
EMC Standards	EN50270:1999		
Performance Approval	FM performance approved		
Safety Approvals	ATEX:		

 $^{{}^\}star \text{Contact Honeywell Analytics for other gases and approvals}$










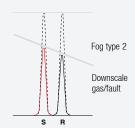
The Difference

The patented optical design used in Searchline Excel has proven itself as the only solution available that fully addresses all the challenges of open path gas detection. Unlike some competitive devices, it does not try to hide fundamental design inadequacy with the

use of software masks that can compromise the unit's ability to detect gas. Searchline Excel employs a patented double band pass filter that fully compensates for all types of fog and / or rain, thereby allowing it to continue to operate accurately and reliably in all climatic conditions.

Different fog types scatter/absorb differently

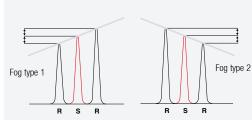




R - reference wavelength

S - sample wavelength

The solution... double band pass filter





R - reference wavelengths

S - sample wavelength

The differential scatter and absorption has a linear effect with respect to the reference wavelengths. The output from the reference detector is the average between the reference bands and will be exactly the same as the sample wavelength.





Radially symmetrical heating elements bonded to transmitter and receiver windows.

The unique **coaxial design of the optics** also means that Searchline Excel is also the only open path gas detector that can operate correctly under partial obscuration conditions without the possibility of generating a false alarm.



Searchline Excel is the only open path gas detector in the world that has achieved performance approval by FM.



Modbus Digital Output



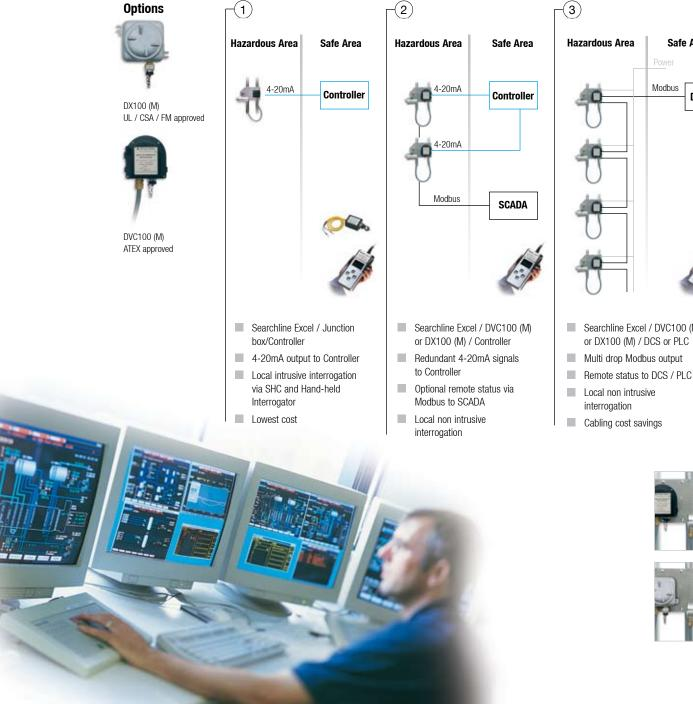


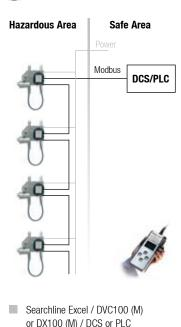
Modbus digital output - know before you go!

The multi drop Modbus capability can enable significant savings in installation and cabling costs. A single comms cable can be run between up to 32 detectors instead of the usual 'home run' required for each detector. Additionally, the 2 way digital communication protocol allows configuration, warning and fault diagnosis information to be communicated back to the control room.

This reduces servicing and maintenance costs as the operator can diagnose the state of any individual unit before deciding to send anyone into the field.

Installation options









Cross-Duct Technology





Features & benefits

- Fast speed of response provides earliest warning
- High sensitivity allows low alarm set points
- Alignment free design makes installation simple
- Duct flex and vibration tolerance keeps the system online
- Integral functional gas test facility allows for simple system check
- Contamination resistant optics reduce the need for unscheduled maintenance
- Not affected by interference from water vapour
- Immune to catalytic poisons
- · Works in inert atmospheres

Based on the proven open path design, Searchline Excel Cross-Duct was developed in response to the unique requirements for monitoring in HVAC ducting and Turbine Enclosures.

Searchline Excel Cross-Duct delivers the highest speed of response at low alarm set points over a wide temperature range.





Find out more

www.honeywellanalytics.com

Contact Honeywell Analytics:

Europe, Middle East, Africa

Life Safety Distribution AG Wilstrasse 11-U31 CH-8610 Uster Switzerland

Tel: +41 (0)44 943 4300 Fax: +41 (0)44 943 4398 gasdetection@honeywell.com

Americas

Honeywell Analytics Distribution, Inc. 405 Barclay Blvd. Lincolnshire, IL 60069 USA

Tel: +1 847 955 8200 Toll free: +1 800 538 0363 Fax: +1 847 955 8208 detectgas@honeywell.com

Asia Pacific

Honeywell Analytics Asia Pacific #508, Kolon Science Valley (1) 187-10 Guro-Dong, Guro-Gu Seoul, 152-050, Korea

Tel: +82 (0)2 2025 0307 Fax: +82 (0)2 2025 0329 analytics.ap@honeywell.com

Technical Services

ha.emea.service@honeywell.com

ha emea service@honevwell.com

Features / Benefits	Searchline Excel
Double band pass filters that fully compensate for all types of fog, rain and / mist interference	✓
100% Solar Immune	✓
Correct operation under partial obscuration conditions	✓
High vibration resilience	✓
Radially symmetrical and bonded window heating	✓
Fully temperature compensated solid state detectors	✓
Low power consumption in all conditions	✓
Simple 'lock on' alignment tool	✓
No extra 'software alignment' required	1
Higher power and more robust design telescope	✓
Optional Modbus RS485 multi drop output	✓
FM hazardous area and performance approved	1

Searchline Excel is the only open path gas detector in the World that has achieved performance approval by FM.

Products or services that meet FM Approvals' rigorous testing standards may bear the FM APPROVED mark, a visual symbol of excellence that is widely recognised and respected. This "Mark of Excellence" tells customers that a company's product conforms to the highest standards and will continue to meet those standards.

Additional FM tests

With its patented double band pass filter and unique coaxial optical design, Searchline Excel is the only open path gas detector that fully addresses the issues of performance under partial obscuration and fog / mist conditions. As these elements were not covered in the FM standard, our optical engineers worked alongside FM to develop and approve Searchline Excel to a new set of simulated fog/mist and partial obscuration tests.



Please Note:

While every effort has been made to ensure accuracy in this publication, no responsibility can be accepted for errors or omissions. Data may change, as well as legislation, and you are strongly advised to obtain copies of the most recently issued regulations, standards, and guidelines. This publication is not intended to form the

H_Searchline Excel_IR_DS0282_V2_EMEA

© 2007 Honevwell Analytics